

An ecosystem for statistical communication

Communication on central bank statistics, Lisbon



Statistical communication serves multiple audiences....

Researcher

General public

ECB watcher

Data vendors

Target audiences

Economic journalists

Students

Data journalists

... through many different channels & tools...

APIs

Metadata & Manuals

Data warehouse

Data portal

Statistical publications

User requests

Email newsletter

Statistical news releases

Data dashboards

Channels

Corporate website

Research publications

News briefings

Statistical blog

Social media posts & channels

FAQs

... and with multiple internal stakeholders

Communications department

Data producer

Stakeholder

Research & policy units

Internal data user

How to use your toolbox efficiently?

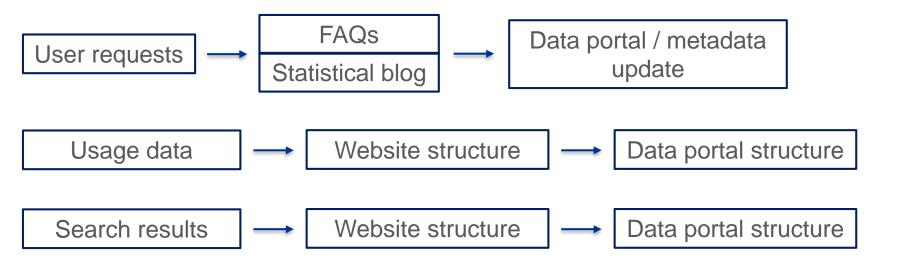
Create user journeys

Social media post → Data portal ???

Social media post → Statistical blog
News releases → Dashboard → Metadata
Newsletter

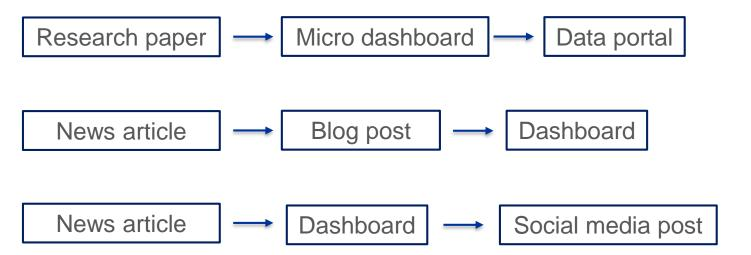
How to use your toolbox efficiently?

Learn from user interaction

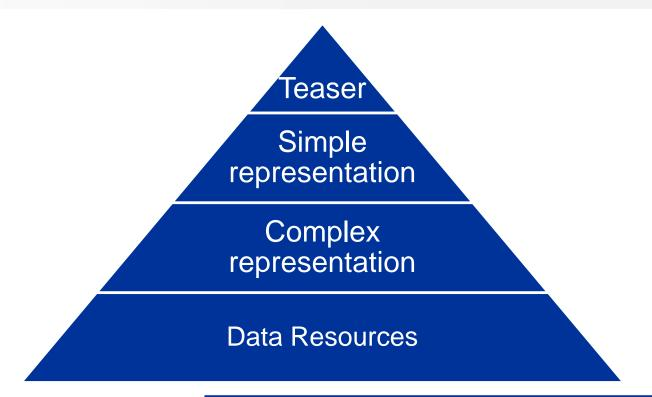


How to use your toolbox efficiently?

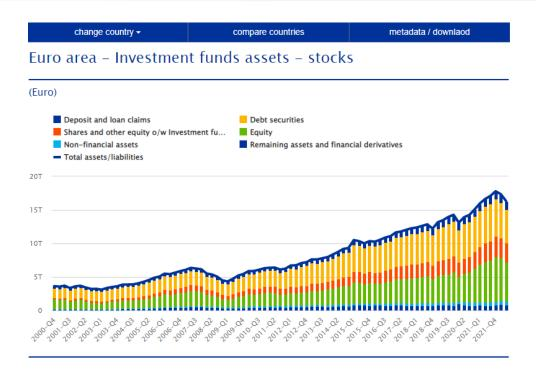
Use communication opportunities



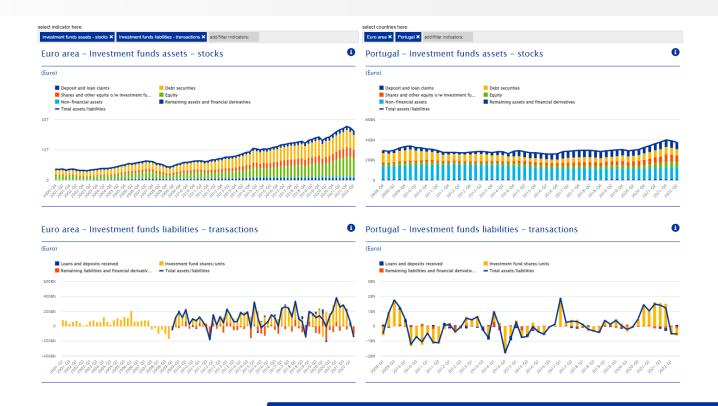
Respect information hierarchy




Useful tools – micro dashboards



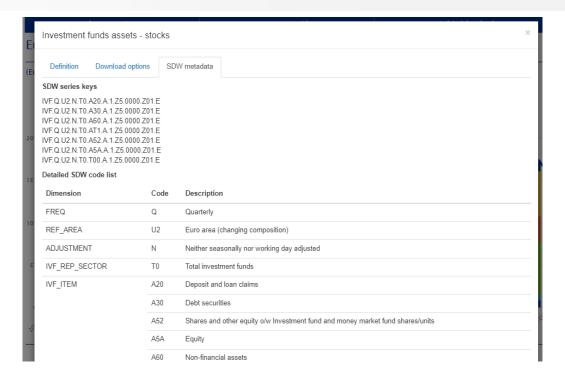
Useful tools - micro dashboards



Useful tools – micro dashboards



Useful tools - micro dashboards



Useful tools – dataset hub pages

TOP
INTRODUCTION
LATEST DATA
PROFILE & SERVICE S
OVERVIEW CHARTS

METADATA
LEGAL BASS &
MANUALS

Investment funds


Introduction

The data refer to the assets and liabilities of investment funds. In addition to outstanding amounts, transactions data are also available. Investment funds are distinguished by investment policy (equity funds, bond funds, mixed funds, real estate funds, hedge funds, other funds) and by type of fund (open-end or closed-end). Money market funds and pension funds are not covered in these data (dedicated statistics are available).

[A short text to explain the purpose and the coverage of this dataset. It should state briefly, why this data is relevant for central banks and where it is used. Could be the same text as used in the EDP]

Latest data

[A summary of the latest data and changes from the previous period, either through a small dashboard as displayed below or with a table or a combination of both.]



Profile & services

Update cycle: every quarter

Last update: 17.08.2022 (Q2 2022)

Next update: 16.09.2022 (Q3 2022)

Full dataset and alerts on data updates



Overview charts

[A selection of charts with key indicators. Structure and composition is similar to the information provided in the news release. Charts will update automatically with the latest data in the SDV and provide access to different dashboarding options.]

[Each chart should be introduced by a general description on the data and concepts displayed.]

A few takeaways

Different communication channels work more effectively when integrated into a communication ecosystem.

Communication channels building on narratives are more engaging; pathways to explorative platforms should follow a layered approach.

Explorative tools are more effective when integration into a narrative context is possible.

Hub page presenting features, content and services around specific datasets can facilitate the creation of a communications ecosystem.

Thank you!

matthias.rumpf@ecb.europa.eu